

Technical Data Sheet

Pressure / Temperature / Humidity / Air Velocity / Airflow / Sound level



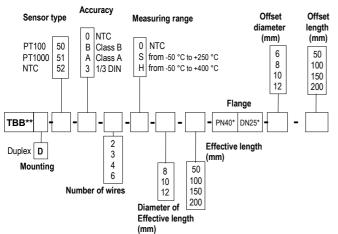
RTD sensor with standard head, with resistive element and mounting flange

TBB 50 / TBBD 50

- Temperature sensor with stainless steel contact tip and mounting flange.
- Measuring range (according to reference) from -80 °C to +400 °C (PT100 and PT1000).
 from -20 °C to +120 °C (NTC).
- Mounting of wires: single pair (2,3 or 4 wires). multipair (4 or 6 wires).
- For other resistor types PT25, PT50, PT500, PT200 or NI, please contact us.

PART NUMBERS

To order, just add the codes to complete the part number.

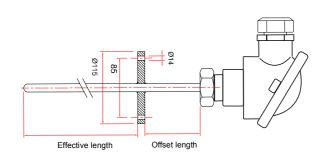


- * Other dimension on request
- ** Other head on request

Example: TBB-50-B-3-S-8-100-PN40DN25-8-50.

Model: PT 100 temperature probe, class B, 3 wires mounted on contact tip with an effective length of 100 mm and 8 mm \varnothing and with an offset length of 50 mm and 8 mm \varnothing . Mounting flange type PN40 DN25. **Measuring range from -50 °C to 250 °C**.

PROBE DIMENSIONS



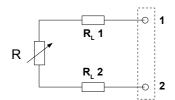
TECHNICAL FEATURES

Working temperature (according to reference)	From -80 °C to +400 °C (PT100 and PT1000) From -20 °C to +120 °C (NTC)			
Accuracy	PT100 or PT1000: see "Tolerances" table NTC: see "Tolerances" table			
Sensor type	PT100 or PT1000: Class B, Class A 1/3 DIN as per DIN IEC751 NTC: resistance at 25 °C, R_{25} = 10KΩ Nominal Beta B25/85 value = 3.695K ±1%			
Storage temperature	From -20 °C to +80 °C			
Contact tip	316 L stainless steel, no welding, from 3/4 to 4/4 hard			
Compression fitting	316 L stainless steel flange welded on contact tip PN and DN to be specified according to application PN 40 DN 25 standard.			
Electrical connection	With or without terminal block 4/20mA 0/10V transmitter as option			
Connection head	Aluminium alloy Cable gland: M20 x 1.5 IP65 protection			
Adjustable mountings	Replaceable element			



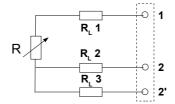
Mounting of wires: single pair 2, 3 or 4 wires
For T>250 °C do not use 4 wires in 6 mm Ø.
multipair 4 or 6 wires
For T>250 °C use sheath from 8 mm.

2-wire connection



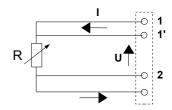
This is the simplest way, but line resistors (RL1 and RL2) are connected to the sensor in a series circuit. The addition of RL1 + RL2, leads to an off-set between measured temperature and real temperature. This connection must be avoided.

• 3-wire connection



This connection involves identical line resistors (RL1-RL2-RL3), RL2 + RL3 allow you to measure the line resistance that will be subtracted from the measured resistance between 1 and 22' terminals. This is the most common connection.

4-wire connection



Regulated current is going through 11' and 22' terminals and the measurement is made at the sensor terminals, so none of the line resistors are taken into account. This is the most accurate connection.

TOLERANCE* OF PT100 AND PT1000 PR0BES

Norm as per IEC 751 (1993).

	Tolerances					
Temp °C	Class B		Class A		1/3 DIN	
	± °C	± Ohms	± °C	± Ohms	± °C	± Ohms
-100	0.8	0.32	0.35	0.14	0.27	0.11
-50	0.55	0.22	0.25	0.1	0.19	0.08
0	0.3	0.12	0.15	0.06	0.1	0.04
100	0.8	0.3	0.35	0.13	0.27	0.1
200	1.3	0.48	0.55	0.2	0.44	0.16
300	1.8	0.64	0.75	0.27	0.6	0.21
400	2.3	0.79	0.95	0.33	0.77	0.26

*Resistance values for PT1000 (Ω) must be multiplied by 10 for the same corresponding temperature value (°C). I.e: at 0 °C for Class B PT1000 \pm 0.3 °C \rightarrow \pm 1.2 Ω

TOLERANCES* OF NTC PROBES

Measuring range °C	Tolerances °C		
From -20 °C to 0 °C	± 0.5 °C		
From 0 °C to +70 °C	± 0.2 °C		
From +70 °C to + 100°C	± 0.5 °C		

*all accuracies indicated in this technical data sheet were stated in laboratory conditions, and can be guaranteed for measurements carried out in the same conditions, or carried out with calibration compensation.

ACCESSORIES (SEE DATASHEET)

- Transmitter output 4/20 mA or 0/10 V
- Wall fixing support
- Stainless steel mounting bracket
- 1/4 " or 1/2" Gas screw nut
- · Stainless steel compression fitting
- PTFE or stainless steel ferrule for compression fittings



- Sleeve to weld for food industry
- Stainless steel union fitting
- 1/2" Gas or NPT thread cuff
- Thermo-conducting silicone grease
- Calibration certificate
- Thermowell



www.kimo.fr

Distributed by:



EXPORT DEPARTMENT

Tel: +33. 1. 60. 06. 69. 25 - Fax: +33. 1. 60. 06. 69. 29

e-mail: export@kimo.fr